LONDON BOROUGH OF CAMDEN	WARDS: All								
REPORT TITLE: London Fire Brigade (LFB) Annual Report									
<b>REPORT OF:</b> London Fire Brigade Borough Commander Camden									
FOR SUBMISSION TO: Housing & Fire Safety Advisory Panel	<b>DATE</b> 17 <sup>th</sup> April 2024								
SUMMARY OF REPORT									
To provide an overview of the Incidents LFB have attended and the community engagement carried out. Highlighting trends which partners should be aware of and could potentially assist with.									
Local Government Act 1972 – Access to Information									
The following documents have been used in the preparation of this report:									
No documents that require listing									
<b>Contact Officer:</b> David George, LFB Borough Commander Euston Fire Station, 172 Euston Road, London, N1 2DH David.George@london-fire.gov.uk									
RECOMMENDATIONS									
That the Panel consider this report and ask any questions that may arise.									

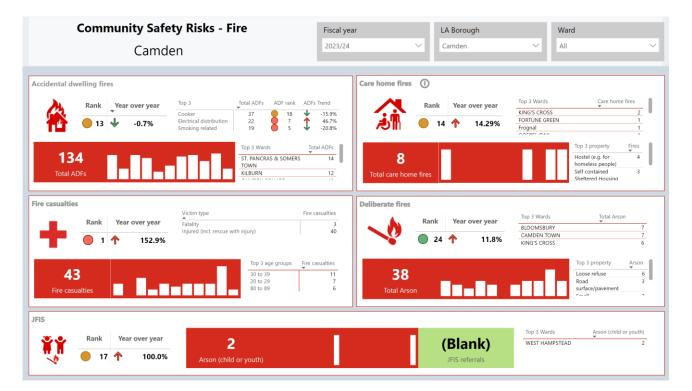
Signed: David George

Date: April 24

#### 1. Purpose of Report

1.1 This report sets out the performance of London Fire Brigade (LFB) in Camden for the financial year 2023/4. Its purpose is to inform LB Camden and residents about the work carried out by LFB in Camden and highlight any trends that may require particular attention.

#### 2. Fires



#### 3. Special Services



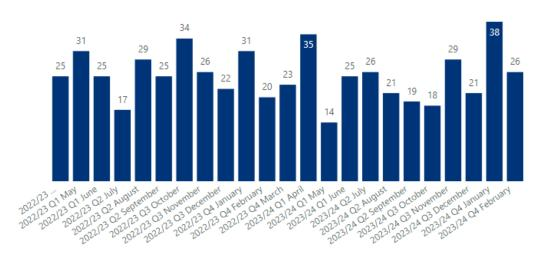
## 4. Comparisons

Community Safety Partnership Board					Camden			01/04/2023 - 26/02/2024		
Fiscal year or select dates: LA Boro   2023/24 V 01/04/2023 26/02/2024 Camder			A Borough (1) amden	Fire motive All				Fire Ignition Source Group	Ward All V	
Current period Same period last year			Same period 2 years ago				Benchmarking			
	01/04/2023 - 26/02/2024	Year over year %	01/04/2022 - 28/02/2023	Year over year %	01/04/2021 - 28/02/2022	Rank		Top 5 geographical boro	ughs	
Number of incidents	5,222	<b>个</b> 7%	4,899	<b>^</b> 3%	4,734	4	Westminster (8192), Tower Hamlets (5352), Lambeth (5304), Camden (5222), Croydon (5033)			
Number of primary fires	248	<b>-</b> 7%	267	10%	243	16	Croydon (331), Greenwich (331), Westminster (324), Tower Hamlets (321), Barnet (313)			
Number of secondary fires	206	<b>-</b> 1%	208	1 9%	190	21	Tower Hamlets (368), Westminster (359), Newham (344), Ealing (330), Enfield (322)			
Number of dwelling fires	138	-5%	145	-3%	149	6 16	Tower Hamlets (199), Croydon (195), Southwark (185), Barnet (184), Brent (178)			
Number of care home fires*	8	14%	7	<b>↓</b> -22%	9	14	Greenwich (14), Lewisham (13), Hammersmith and Fulham (13), Southwark (12), Bromley (12), Waltham Forest (12)			
Number of road vehicle fires	15	-12%	17	-39%	28	29	Bexley (92), Enfield (80), Hillingdon (77), Barnet (68), Bromley (67)			
Number of primary fire injuries	40	186%	14	-53%	30	1	Camden (40), Brent (37), Hackney (37), Lambeth (36), Ealing (36)			
Number of fire rescues	8	-43%	14	10%	10	20	Newham (23), Islington (20), Croydon (19), Westminster (16), Lambeth (16), Tower Hamlets (16), Greenwich (16)			
Number of AFA's	2,567	10%	2,333	1 2%	2,282	2	Westminster (4717), Camden (2567), Kensington and Chelsea (2176), Lambeth (2038), Tower Hamlets (1878)			
1st pump attendance time**	00:05:08	1 3%	0:04:58	<b>-</b> 0%	0:04:59	0 10	Lambeth (0:04:35), Kensington and Chelsea (0:04:35), Tower Hamlets (0:04:44), City of London (0:04:46), Southwark			
2nd pump attendance time**	0:06:26	→ 0%	0:06:26	1 3%	0:06:14	0 10	Lambeth (0:05:33), Kensington and Chelsea (0:06:05), Southwark (0:06:06), Westminster (0:06:10), Tower Hamlets (			
Number of HFSV's	530	-30%	753	13%	669	27	Croydon (1410), Hounslow (1281), Sutton (1115), Greenwich (1046), Brent (956)			
% of visits that are P1	76%	-3%	78%	13%	69%	9	Southwark (87.3%), Kensington and Chelsea (86.9%), Hackney (86.4%), Tower Hamlets (84.8%), Westminster (84.1%			
Time spent on CFS%***	6.61%	18%	5.60%	<b>1</b> 28%	4.37%	32	Greenwich (13	.74%), Sutton (12.67%), Redbridge (12.23%), Ne	wham (12.11%), Havering (12.00%)	

\*Care home fires include hostels for the homeless, shelterd housing, retirement homes and other residentail homes. \*\*Attendance times for incdents within the geographical Borough \*\*\*Including HFSVs, visual audits and other CS activities

# 5. Protection

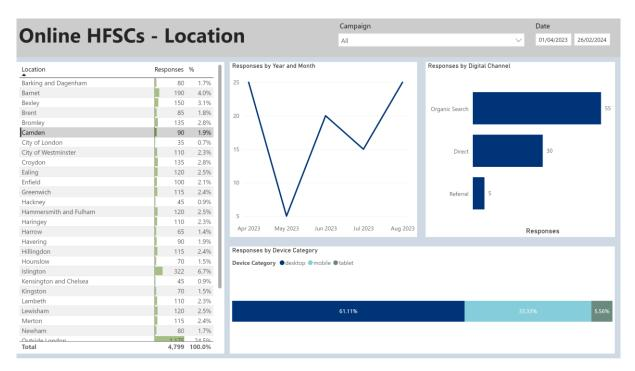
5.1 Fire Safety Checks are visits to local businesses by our operational crews to offer advice on fire safety and report any concerns.



Fire safety checks (timeline)

## 6. Prevention

6.1 Home Fire Safety Checks are now triaged by the LFB online tool.



## 7. Finance Comments of the Executive Director Corporate Services

7.1 This report sets out the performance of London Fire Brigade (LFB) in Camden.

Its purpose is to provide LB Camden and residents with an overview of the incidents LFB have attended and the community engagement carried out. There are no financial implications arising as a result of this report.

## 8.0 Legal Comments of the Borough Solicitor

8.1 The Borough Solicitor has been consulted in the preparation of this report and has no further comments.

#### 9.0 Environmental Implications

9.1 There are none.

#### **REPORT ENDS**